


FYVE DERBYSHIRE

A FREEHOLD URBAN SANCTUARY PRIME DISTRICT 11

In the design of Fyve Derbyshire, we have aspired to create a building that is elegant and timeless, contributing positively to our built environment and with spaces that bring pleasure and delight to its residents.



DOB ARCHITECTS

Smell. Of scented herb and flower gardens.

Perfuming the air with joy.


Sound. Of water gently flowing. Of wind softly blowing against rustling leaves.

Sight. Of shadows dancing with light. A spectacle set to timeless architecture.


7

71 exclusive residences of uncompromising quality.Each a respite for the five senses.Retreat to an elegant home framed by lush greenery.

A private yet centrally located freehold urban sanctuary with a city address, Fyve Derbyshire is thoughtfully designed to appeal to the five human senses of sight, sound, smell, taste and touch.











Of the harvest from the edible garden. The best of the land for the best of life.



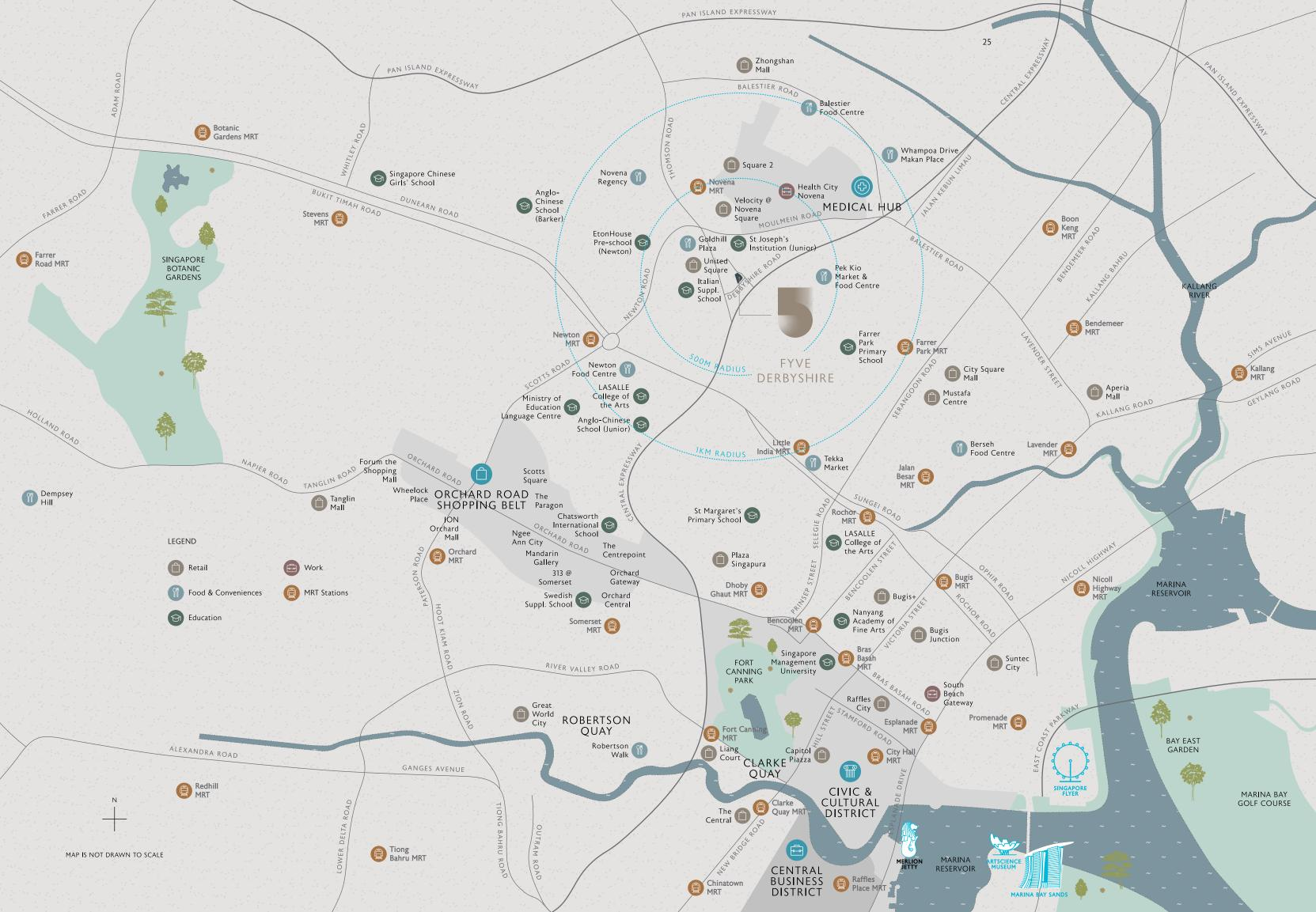




A city address. An urban sanctuary.

ARTIST'S IMPRESSION





Fyve Derbyshire is nestled in Novena, a city location in Singapore's highly sought-after Prime District 11. The development is within walking distance to Novena MRT station and a short distance to Newton MRT interchange. It is surrounded by numerous retail and lifestyle choices, making it convenient for daily necessities. Novena itself is set for transformation with the upcoming Health City Novena. The future North-South Corridor will enhance connectivity even more. There are also renowned schools in the vicinity.








WORLD-CLASS MEDICAL HUB

Already an established healthcare hub, Novena boasts many of Singapore's top medical facilities including Tan Tock Seng Hospital, Mount Elizabeth Novena Hospital and Novena Medical Centre. In the near future, the impressive new Health City Novena will be built here too, opening yet another exciting chapter in the heart of Novena. By providing world-class medical care, the development will draw not just people living in Singapore, but visitors from the region too.



HEALTH CITY NOVENA

The new Health City Novena is an integrated development that will usher the next chapter in 'total care'. It will increase the healthcare space in Novena by 150%, with facilities that will anticipate and address the healthcare needs of future Central Singapore. When completed, it will change the outlook of Novena and elevate this already established medical precinct to another level. New care buildings will be added to the precinct, including a New National Centre, Proposed Intermediate Integrated Care Hub, Proposed National Skin Centre Expansion & National Healthcare Group's Headquarters, and a Proposed Ambulatory Centre at Tan Tock Seng Hospital.

LEE KONG CHIAN SCHOOL OF MEDICINE (NOVENA CAMPUS)





局 5 MINUTES

局 5 MINUTES

MOUNT ELIZABETH NOVENA HOSPITAL







TAN TOCK SENG HOSPITAL

G MINUTES

ALL TRAVEL TIMES ARE ESTIMATES AND SUBJECT TO ACTUAL TRAFFIC CONDITIONS. SOURCE: WWW.ONEMAP.SG



NOVENA MEDICAL CENTRE

🛱 6 MINUTES

REN CI COMMUNITY HOSPITAL



NG TENG FONG CENTRE FOR HEALTHCARE INNOVATION



🛱 7 MINUTES

RENOWNED SCHOOLS IN THE VICINITY

Novena is home to a cluster of popular schools, including St Joseph's Institution Junior (just 110 metres away and less than a minute walk) and Anglo-Chinese School Junior (less than 1 kilometre away).

ST JOSEPH'S INSTITUTION JUNIOR



Ҟ 1 MINUTE

FARRER PARK PRIMARY SCHOOL



A MINUTES

ANGLO-CHINESE SCHOOL (JUNIOR)



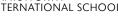
局 5 MINUTES



LEE KONG CHIAN SCHOOL OF MEDICINE (NOVENA CAMPUS)

🖨 5 MINUTES

CHATSWORTH INTERNATIONAL SCHOOL





🖨 10 MINUTES

ALL TRAVEL TIMES ARE ESTIMATES AND SUBJECT TO ACTUAL TRAFFIC CONDITIONS. SOURCE: WWW.ONEMAP.SG



GETTING AROUND





★ NOVENA MRT STATION — 650M

WORK



➡ HEALTH CITY NOVENA — 7 MINS SOUTH BEACH GATEWAY — 10 MINS CENTRAL BUSINESS DISTRICT — 14 MINS

NORTH-SOUTH CORRIDOR



The North-South Corridor, which cuts through Novena, will be Singapore's first integrated transport corridor

21.5 kilometres long, connecting city centre to the north

Featuring continuous bus lanes and cycling trunk routes

Cyclists can look forward to cycling from the city to other parts of Singapore, via the Park Connector Networks

Wide walking paths and ample greenery for shade





← CENTRAL EXPRESSWAY — 2 MINS PAN ISLAND EXPRESSWAY — 5 MINS



Shorter travel time means more time for you




A LIFESTYLE HAVEN AT YOUR DOORSTEP

Everything you need, from food, shopping and groceries can be found at your doorstep. United Square Shopping Mall, which has a Cold Storage, is just across the road. The Civic & Cultural district and Dempsey Hill are also a brisk drive away.

| 1 UNITED SQUARE SHOPPING MALL | ∱ 350M | 7 NOVENA MRT STATION 🏌 650M |
|---|---------------------------|---|
| The Kids Learning Ma · Growing Up Gifted · Lorna Whiston Scho | pols | 8 NORTH-SOUTH CORRIDOR |
| • The Ballet & Music (• The Learning Lab | Lompany | 9SINGAPORE POLO CLUB7MINUTES |
| 2 VELOCITY @ NOVENA | 🏌 650M | 10 FOOD & G 3-10 MINUTES |
| 3 COLD STORAGE · United Square Shop · Velocity @ Novena | ∱ 350M-650M oping Mall | · Goldhill Plaza · Novena Regency · Wheeler's Yard |
| Balestier Food Cent Pek Kio Market & Fo Newton Food Cent | ood Centre re | GARDENS & PARKS |
| • Whampoa Drive Ma • ORCHARD ROAD | → 10 MINUTES | 12 CENTRAL A MINUTES |
| SHOPPING BELT ION Orchard Mall Ngee Ann City Scotts Square | | 13 CIVIC & CULTURAL ⇒ 10 MINUTES DISTRICT • Asian Civilisation Museum • National Callery Singapore |
| The Paragon DEMPSEY HILL | 🖨 15 MINUTES | National Gallery Singapore National Museum of Singapore Peranakan Museum Singapore Art Museum Singapore Philatelic Museum |
| | | |

ALL TRAVEL TIMES ARE ESTIMATES AND SUBJECT TO ACTUAL TRAFFIC CONDITIONS. SOURCE: WWW.ONEMAP.SG



FYVE DERBYSHIRE

Of skin on marble and wood. Man and nature in blissful harmony.




Touch.











41

A sophisticated and soothing material palette calms your senses.

- 1 Bathrooms (Floor Tiles / Wall Tiles)
- 2. Bathrooms (Vanity Top / Backsplash / Shower Ledge)
- Kitchen (Countertop / Backsplash)
 Kitchen (Wall Tiles)

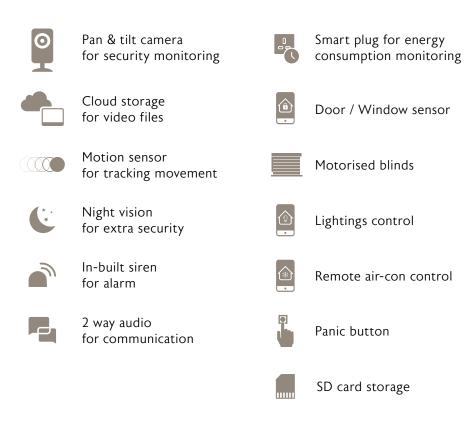
- Kitchen (Wall Files)
 Kitchen Cabinets (Laminate)
 Living / Dining / Kitchen Flooring (Marble Tiles High Honed Finish)
 Bedrooms (Timber Flooring Smooth Matt Finish)
 Balcony (Floor Tiles)
 Master Bath (Accent Wall)
 Common Bath (Accent Wall)

- 10. Common Bath (Accent Wall)
- 11. Bathrooms (Vanity Metal Frame)
- Bathrooms (Vanity Clear Mirror)
 Bathrooms (Vanity Clear Mirror)
 Bathrooms (Vanity Grey Tinted Mirror)
 Wardrobes & Vanity Cabinet (Laminate)



Smart living made easy.

PROVISIONS




EXPANSIONS*

The smart home gateway system includes WiFi and a pan and tilt camera with motion detection function, night vision, cloud storage and a 2 way audio, which allows you to monitor your home remotely through the smart home mobile application.



0 =0

*Terms and conditions apply. The add-on compatible smart devices and features are not part of the provision for homeowners. Homeowners can choose to separately purchase the add-on compatible smart devices from the Smart Home vendor or any other vendors and install at their own cost after the handover of the unit.



| 1 | 25M Lap Pool | 9 | Accessible Toilet |
|---|--------------|----|-----------------------------|
| 2 | Bubble Pool | 10 | Outdoor Gym |
| 3 | Aqua Gym | 11 | Yoga Deck |
| 4 | Pool Deck | 12 | Double Tiered Bicycle Racks |
| 5 | Pool Cabana | 13 | Wellness Garden |
| 6 | BBQ Pavilion | 14 | Arrival Lounge |
| 7 | Herb Lounge | 15 | Side Gate |
| 8 | Shower Point | 16 | Guard House |

· Each floor has only 4 units

- \cdot Access to home from basement car park, for greater convenience and ease.
- · All units are north-south facing.
- \cdot Each living room opens up to a balcony, bringing the outdoors in.
- · Units do not have Household Shelter, allowing for greater flexibility in layout and planning.
- · Selected units have living and dining areas situated side by side, allowing for greater views and sense of spaciousness.



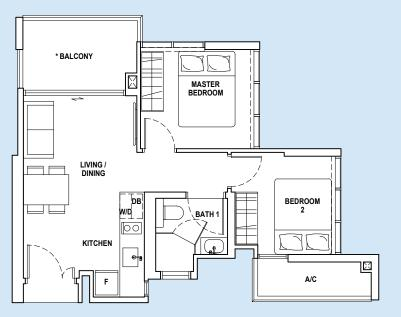


Type A 2-Bedroom

Type B 2-Bedroom + Guest Room

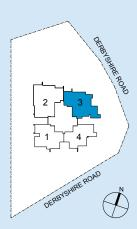
Type C 3-Bedroom + Guest Room

| UNIT / FLOOR | | 01 | | 02 | | 03 | | 04 | | |
|--------------|----------|---------|------|-------------|-------------|---------|----|---------|--|--|
| ROOF | | | | | | | | | | |
| 19 | A3 | 61 sq.m | С | 87 sq.m | В | 74 sq.m | A2 | 55 sq.m | | |
| 18 | A3 | 61 sq.m | С | 87 sq.m | В | 74 sq.m | A2 | 55 sq.m | | |
| 17 | A3 | 61 sq.m | С | 87 sq.m | В | 74 sq.m | A2 | 55 sq.m | | |
| 16 | A3 | 61 sq.m | С | 87 sq.m | В | 74 sq.m | A2 | 55 sq.m | | |
| 15 | A3 | 61 sq.m | С | 87 sq.m | В | 74 sq.m | A2 | 55 sq.m | | |
| 14 | A3 | 61 sq.m | С | 87 sq.m | В | 74 sq.m | A2 | 55 sq.m | | |
| 13 | A3 | 61 sq.m | С | 87 sq.m | В | 74 sq.m | A2 | 55 sq.m | | |
| 12 | A3 | 61 sq.m | С | 87 sq.m | В | 74 sq.m | A2 | 55 sq.m | | |
| 11 | A3 | 61 sq.m | С | 87 sq.m | В | 74 sq.m | A2 | 55 sq.m | | |
| 10 | A3 | 61 sq.m | С | 87 sq.m | В | 74 sq.m | A2 | 55 sq.m | | |
| 09 | A3 | 61 sq.m | С | 87 sq.m | В | 74 sq.m | A2 | 55 sq.m | | |
| 08 | A3 | 61 sq.m | С | 87 sq.m | В | 74 sq.m | A2 | 55 sq.m | | |
| 07 | A3 | 61 sq.m | С | 87 sq.m | В | 74 sq.m | A2 | 55 sq.m | | |
| 06 | A3 | 61 sq.m | С | 87 sq.m | В | 74 sq.m | A2 | 55 sq.m | | |
| 05 | A3 | 61 sq.m | С | 87 sq.m | В | 74 sq.m | A2 | 55 sq.m | | |
| 04 | A3 | 61 sq.m | С | 87 sq.m | В | 74 sq.m | A2 | 55 sq.m | | |
| 03 | A3 | 61 sq.m | С | 87 sq.m | В | 74 sq.m | A2 | 55 sq.m | | |
| 02 | A3 | 61 sq.m | | | A1 | 52 sq.m | A2 | 55 sq.m | | |
| 01 | | | СОММ | UNAL FACILI | TIES / DROF | P-OFF | | | | |
| BASEMENT 1 | CAR PARK | | | | | | | | | |
| BASEMENT 2 | CAR PARK | | | | | | | | | |
| BASEMENT 2A | CAR PARK | | | | | | | | | |



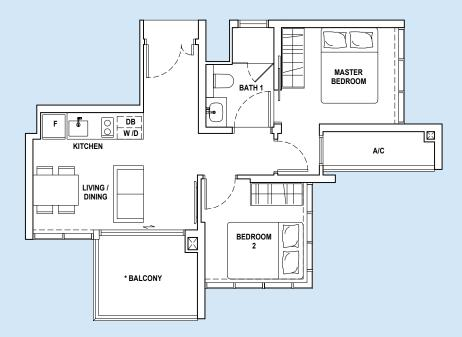
All floor areas indicated are inclusive of AC Ledge, Balcony and Strata Void where applicable. All floor areas are estimate only and subject to final survey. All floorplans are subject to changes as may be required or approved by the relevant authorities. *The balcony shall not be enclosed. Only approved balcony screens are to be used. For an illustration of the approved balcony screen, please refer to page 54 of this Brochure.

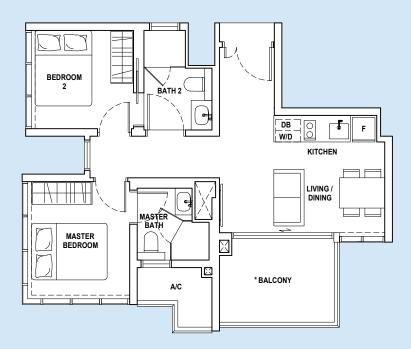
52 sq.m #02–03

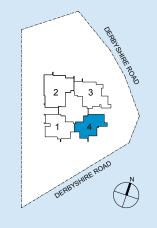


TYPE A2 2 BEDROOM

> 55 sq.m #02–04 to #19–04





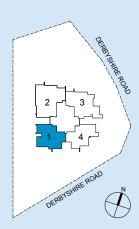


All floor areas indicated are inclusive of AC Ledge, Balcony and Strata Void where applicable. All floor areas are estimate only and subject to final survey. All floorplans are subject to changes as may be required or approved by the relevant authorities.

*The balcony shall not be enclosed. Only approved balcony screens are to be used. For an illustration of the approved balcony screen, please refer to page 54 of this Brochure.

All floor areas indicated are inclusive of AC Ledge, Balcony and Strata Void where applicable. All floor areas are estimate only and subject to final survey. All floorplans are subject to changes as may be required or approved by the relevant authorities. *The balcony shall not be enclosed. Only approved balcony screens are to be used. For an illustration of the approved balcony screen, please refer to page 54 of this Brochure.

61 sq.m #02-01 to #19-01



ΤΥΡΕ Β 2 BEDROOM + GUEST

74 sq.m #03-03 to #19-03



All floor areas indicated are inclusive of AC Ledge, Balcony and Strata Void where applicable. All floor areas are estimate only and subject to final survey. All floorplans are subject to changes as may be required or approved by the relevant authorities.

*The balcony shall not be enclosed. Only approved balcony screens are to be used. For an illustration of the approved balcony screen, please refer to page 54 of this Brochure.

87 sq.m #03-02 to #19-02



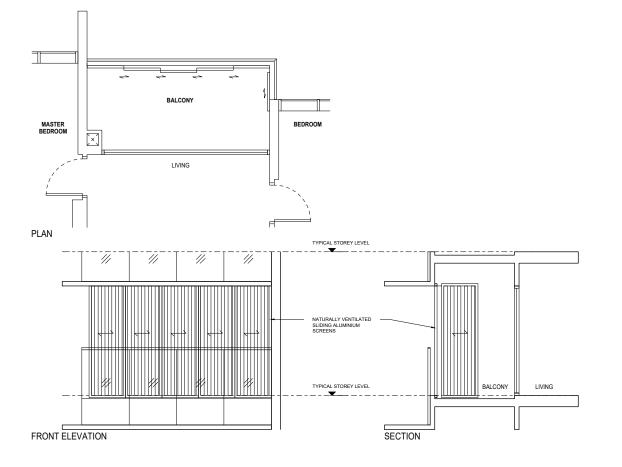
All floor areas indicated are inclusive of AC Ledge, Balcony and Strata Void where applicable. All floor areas are estimate only and subject to final survey. All floorplans are subject to changes as may be required or approved by the relevant authorities. *The balcony shall not be enclosed. Only approved balcony screens are to be used. For an illustration of the approved balcony screen, please refer to page 54 of this Brochure.



BALCONY SCREEN DETAIL

A PREMIER DEVELOPMENT BY ROXY-PACIFIC HOLDINGS LIMITED

Roxy-Pacific Holdings Limited ("the Group") is an established property and hospitality corporation with an Asia-Pacific focus and a track record dating back to May 1967. Listed on the SGX Mainboard since 12 March 2008, the Group is engaged primarily in the development and sale of residential and commercial properties ("Property Development"), Hotel ownership and other investment properties in Asia-Pacific ("Hotel Ownership and Property Investment"), including the ownership of Grand Mercure Singapore Roxy. Since 2013, the three main arms – Property Development, Property Investment and Hotel Ownership have extended their reach beyond Singapore, to countries such as Malaysia, Australia, Thailand, Japan and Maldives.







West End Residences, Australia





Note:

This drawing is for reference only. The screen design is provided for aesthetic uniformity of the development. Materials are to be aluminium with powder coated finish. Fixing details are by contractor, and fixing shall not damage the existing water proofing and structure. Owner shall verify all dimensions prior to fabrication and commencement of work. Drawings are not to scale. The cost of screen and installation shall be borne by the owner.

SINGAPORE

Arena Residences



Harbour View Gardens



The Navian



OVERSEAS



Noku, Maldives





Noku, Kyoto





A PREMIER DEVELOPMENT BY



Roxy-Pacific Holdings Limited