

0	Playground	8	Gym
0	Hot Spa Pool	9	Garden
3	Party Pavilion	0	Spa Pool
4	Wading Pool	0	50m Lap Pool
6	BBQ Deck	Ø	Private Pool
6	Function Room	₿	Living Court
Ø	Pool Deck	Ø	Main Drop-off

		01
ы	ock	71

Unit Floor	08	05	07	06

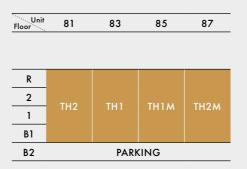
#### Block 89

Unit Floor	01	02	04	03	01	02
	[ EVEN	FLOORS ]			[ ODD	FLOORS ]

	PH3 16-05		PH4 16-06	
16	10.		10-00	
15	A3M	A3	A4	B 1
14	A3M	A3	A4	B 1
13	A3M	A3	A4	B 1
12	A3M	A3	A4	B 1
11	A3M	A3	A4	B 1
10	A3M	A3	A4	B 1
9	A3M	A3	A4	B 1
8	A3M	A3	A4	B 1
7	A3M	A3	A4	B 1
6	A3M	A3	A4	B 1
5	A3M	A3	A4	B 1
4	A3M	A3	A4	B 1
3	A3M	A3	A4	B 1
2	A3M(T)	A3(T)	A4(T)	B1(T)
1	LIFT LOBBY			
B1	PARKING			
B2	PARKING			

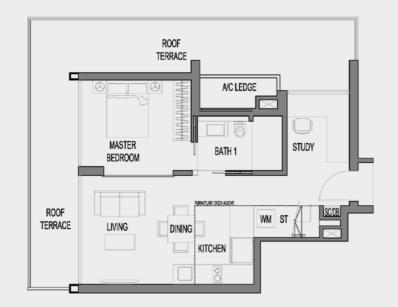
					PH	12
17	<b>PH 1</b> 16-01		A2	A2a	17-	01
16			A2a	A2	A1M	Al
15	A1	AIM	A2	A2a	15-01	
14		14-02	A2a	A2	AIM	A1
13	A1	AIM	A2	A2a	13-01	
12		12-02	A2a	A2	A1M	A1
11	A1	AIM	A2	A2a	11-01	11-02
10		10-02	A2a	A2	AIM	A1
9	A1	AIM	A2	A2a	09-01	
8		08-02	A2a	A2	A1M	A1
7	A1	A1M	A2	A2a	07-01	
6		06-02	A2a	A2	A1M	A1
5	A1	AIM	A2	A2a	05-01	
4		04-02	A2a	A2	A1M(T)	A1(T)
3	A1(T)	A1M(T)	A2	A2a	03-01	03-02
2		02-02	A2a	A2		
1			LIFT L	OBBY		
B 1			PARK	ING		
B2	PARKING					

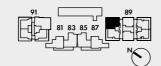
#### Units 81–87 (Pool Terraces)

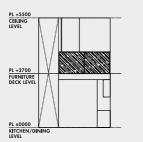




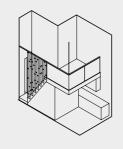
Al[T] 144 sqm (includes 53sqm of void area) #02-01







SECTION VIEW

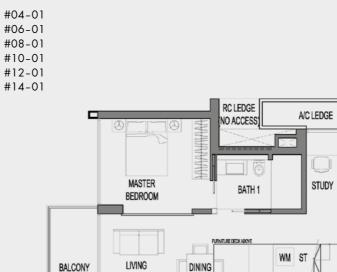


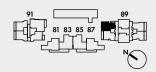
ISOMETRIC VIEW

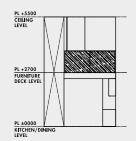
LOFT SUITE



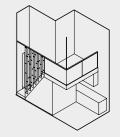
118 sqm (includes 53sqm of void area)





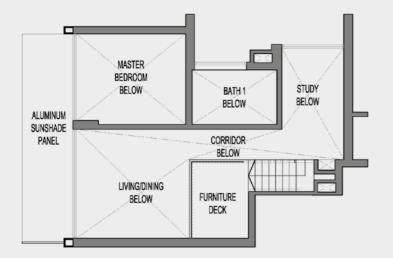


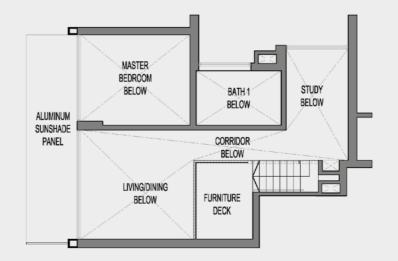
SECTION VIEW



ISOMETRIC VIEW

Lower Level





KITCHEN

Lower Level

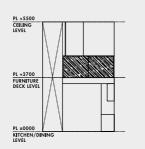
Upper Level

Upper Level

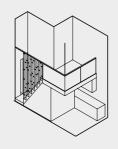
All[T] 144 sqm (includes 53sqm of void area) #03-02



Lower Level



SECTION VIEW



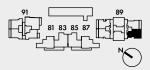
ISOMETRIC VIEW

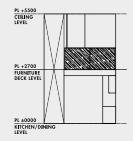
LOFT SUITE



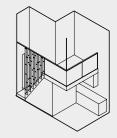




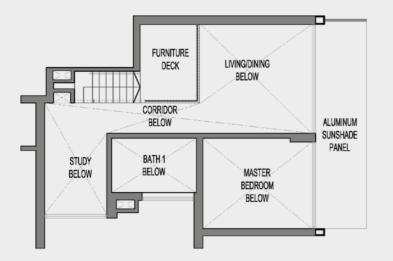




SECTION VIEW



ISOMETRIC VIEW

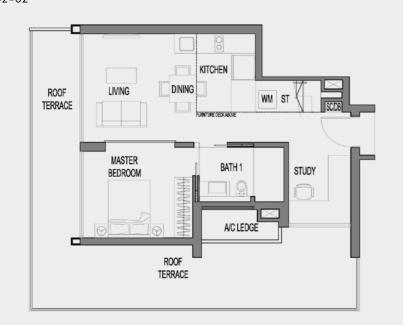


FURNITURE LIVING/DINING DECK BELOW CORRIDOR ALUMINUM BELOW SUNSHADE PANEL STUDY BATH BELOW MASTER BELOW BEDROOM BELOW 

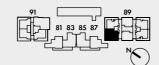
Upper Level

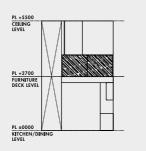
Upper Level



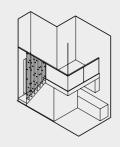


Lower Level









ISOMETRIC VIEW

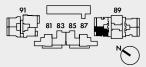
LOFT SUITE

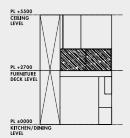
A1M

118 sqm (includes 53sqm of void area)

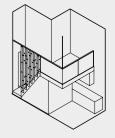


Lower Level

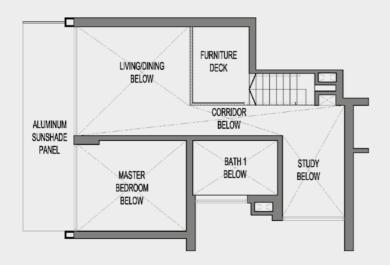


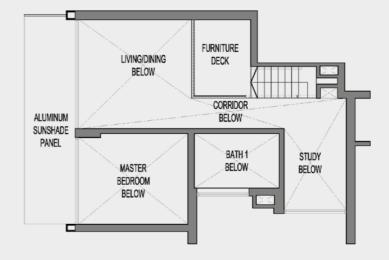


SECTION VIEW

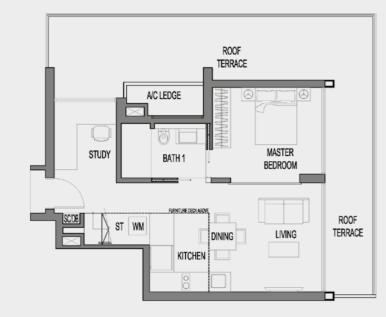


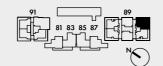
ISOMETRIC VIEW

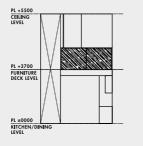




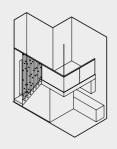








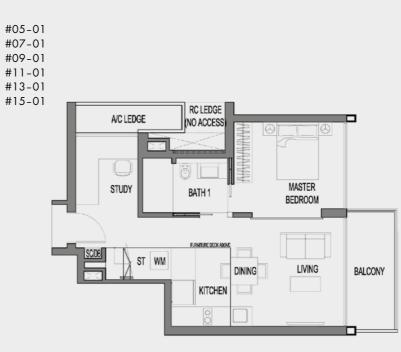
SECTION VIEW

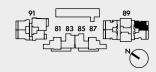


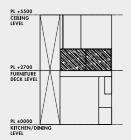
ISOMETRIC VIEW

LOFT SUITE

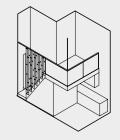








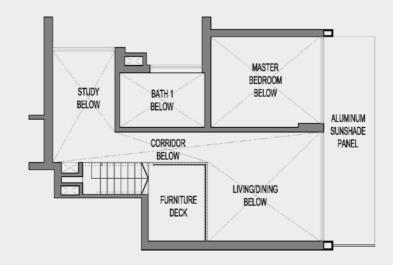
SECTION VIEW



ISOMETRIC VIEW

MASTER BEDROOM STUDY BELOW BATH 1 BELOW BELOW ALUMINUM SUNSHADE CORRIDOR PANEL BELOW LIVING/DINING FURNITURE BELOW DECK 

Lower Level



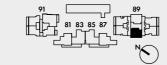
Lower Level



Upper Level

#14-03

#16-03



#### COUPLET SUITE

**A2** 

59 sqm

#03-04 #05-04

#07-04 #09-04

#11-04 #13-04

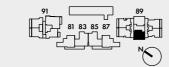
#15-04 #17-04

SC/DB WM		
	BATH 1	WARAAAAA
	KITCHEN MASTER	
STUDY	DINING BEDROOM	
A/C LEDGE	NG	BALCONY

BALCONY	
MASTER	DINING
BEDROOM	KITCHEN
	BATH 1

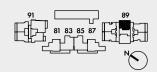
**A2a** 59 sqm #03-03

#05-03 #07-03 #09-03 #11-03 #13-03 #15-03 #17-03



#### COUPLET SUITE

A2a

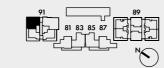


59 sqm	
#02-04 #04-04 #06-04 #08-04 #10-04 #12-04 #14-04	
#16-04	

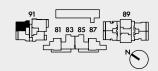




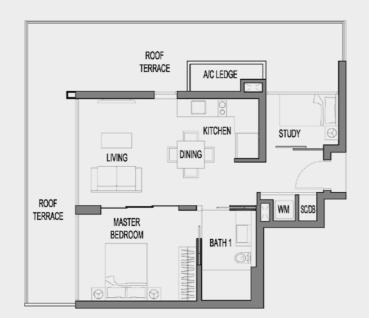




#### COUPLET SUITE

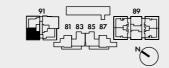


<b>A3</b>
68 sqm
#03-05
#04-05
#05-05
#06-05
#07-05
#08-05
#09-05
#10-05
#11-05
#12-05
#13-05
#14-05
#15-05





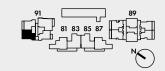




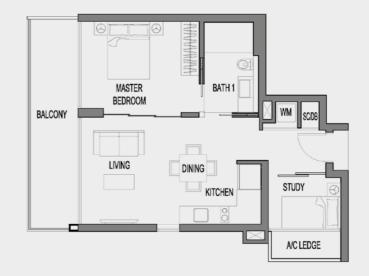
#### COUPLET SUITE



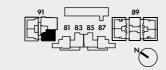
#03-08 #04-08 #05-08 #07-08 #09-08 #10-08 #11-08 #11-08 #12-08 #13-08 #14-08 #15-08



ROOF	MASTER BEDROOM BATH 1	
TERRACE	LIVING DINING STUDY	





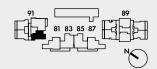


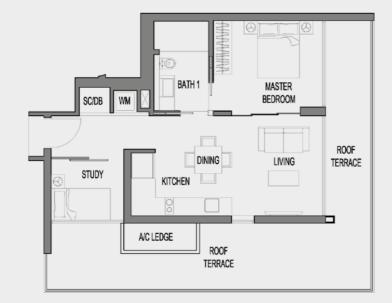
#### COUPLET SUITE

**A4** 

64 sqm

#03-07 #04-07 #05-07 #07-07 #09-07 #10-07 #11-07 #12-07 #13-07 #14-07 #15-07

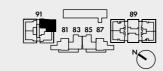






**DOUBLET SUITE** 



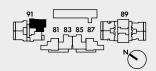


#### **DOUBLET SUITE**

**B1** 

97 sqm

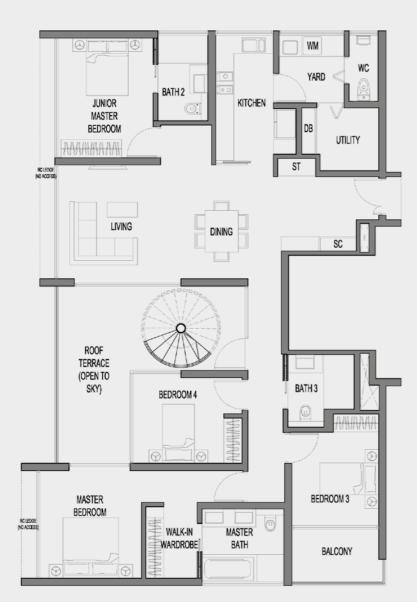
#03-06 #04-06 #05-06 #07-06 #09-06 #10-06 #11-06 #12-06 #13-06 #14-06 #15-06

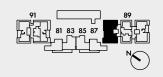


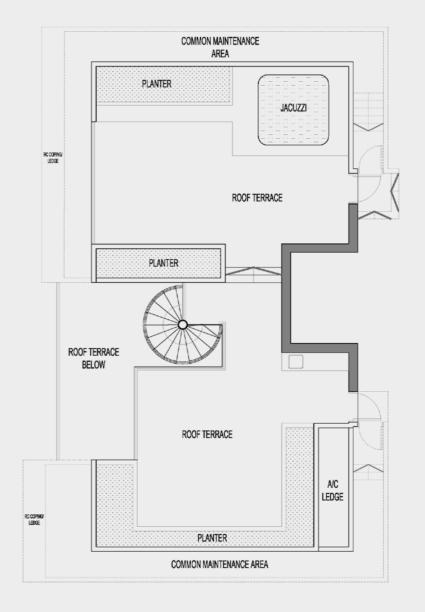
ROOF TERRACE A/C LEDGE WM LIVING KITCHEN  $\bigcirc$ BEDROOM 2 BATH 2 ANAAAH DINING 64 ROOF TERRACE ST MASTER SC/DB BATH 1 BEDROOM



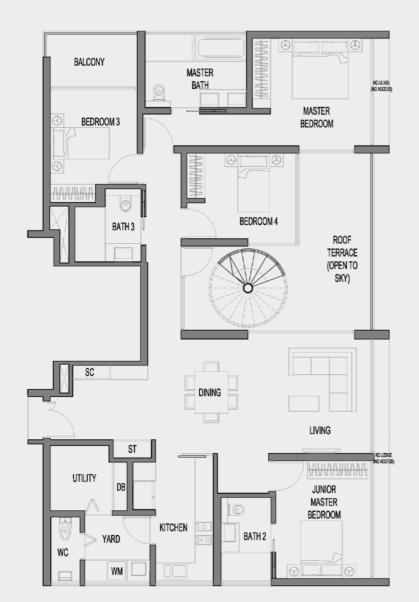
**PH1** 303 sqm #16-01

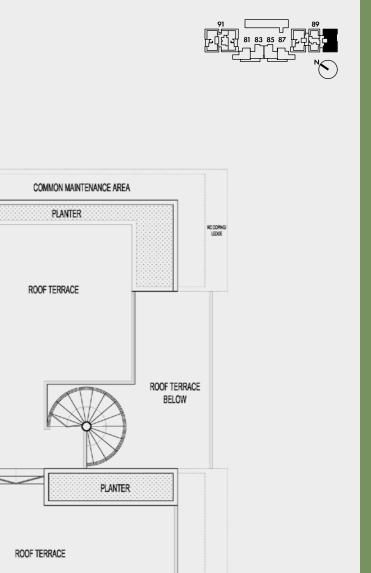






**PH2** 301 sqm #17-01





RC COPING/ LEDGE

Roof Level

PLANTER

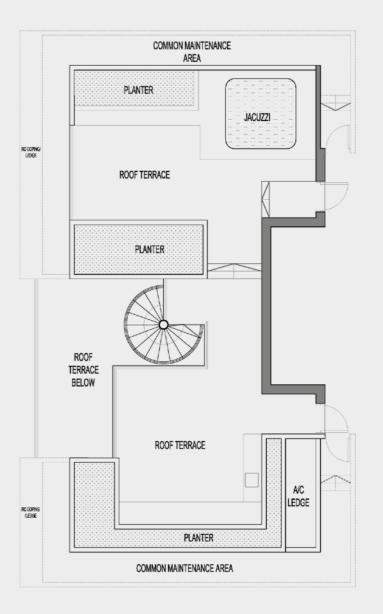
COMMON MAINTENANCE AREA

JACUZZI

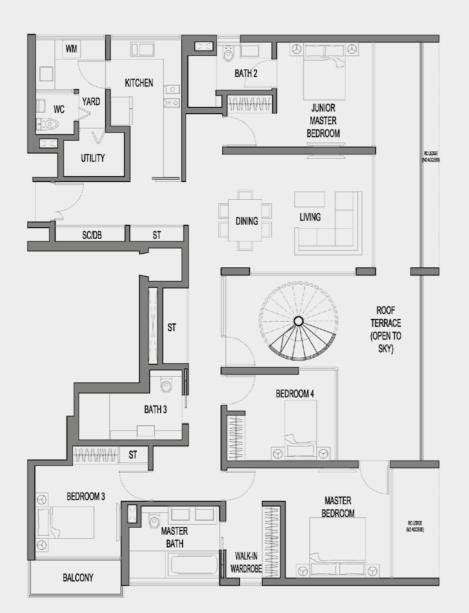
A/C LEDGE

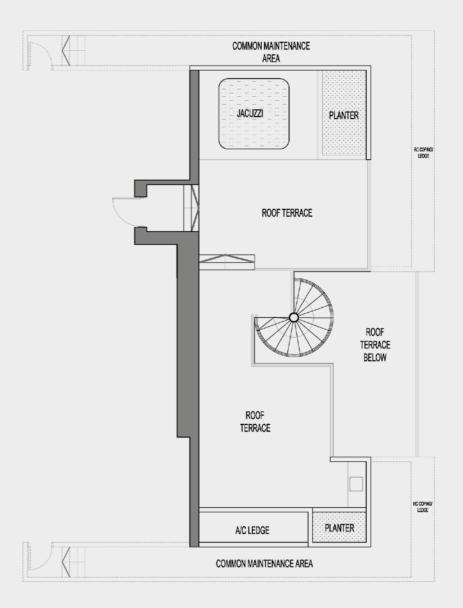
**PH3** 283 sqm #16-05

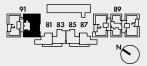




**PH4** 282 sqm #16-06





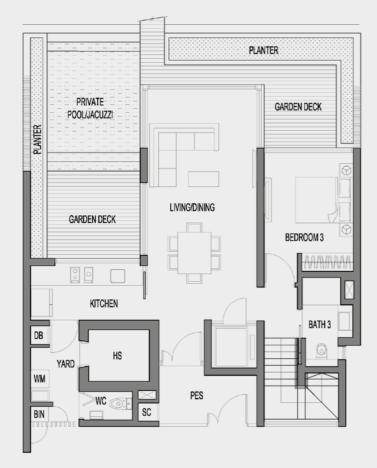


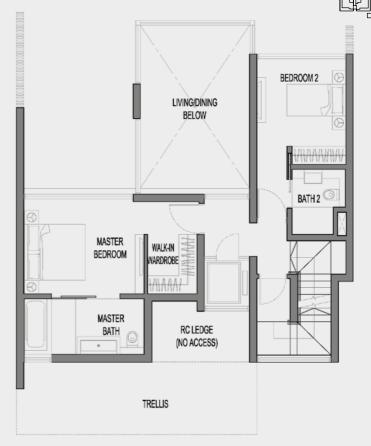
#83

## **TH1** 342 sqm (includes 35sqm of void area)

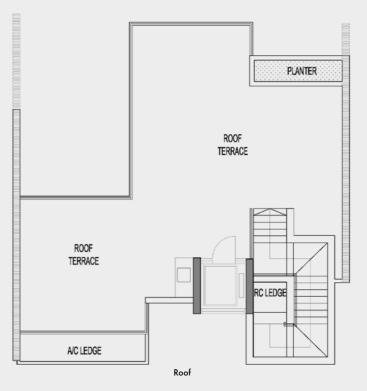
PRIVATE CARPARK UIFT LOBBY

Basement 1





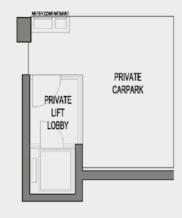
Level 2



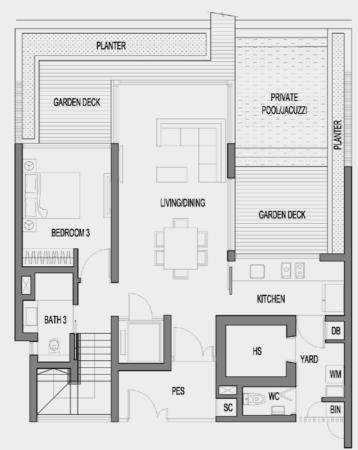
# THIM

**342 sqm** (includes 35sqm of void area)

#85

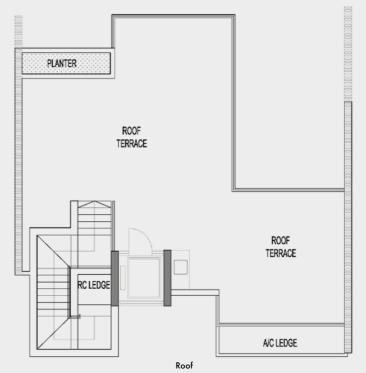


Basement 1

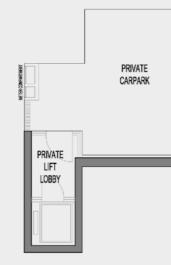




Level 2

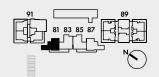


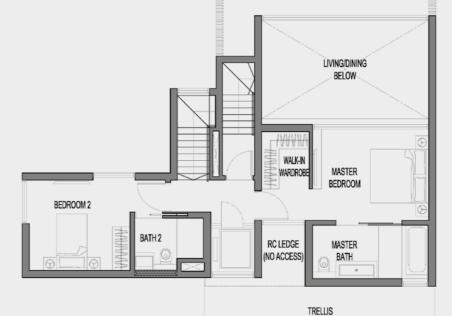
### TH2 373 sqm (includes 36sqm of void area) #81



Basement 1

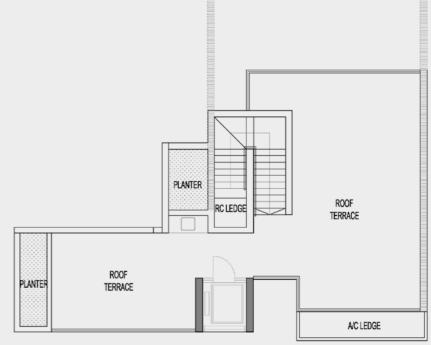






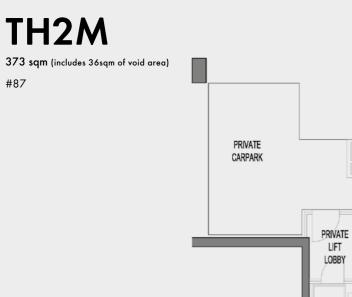
11626

Level 2



Roof

#87

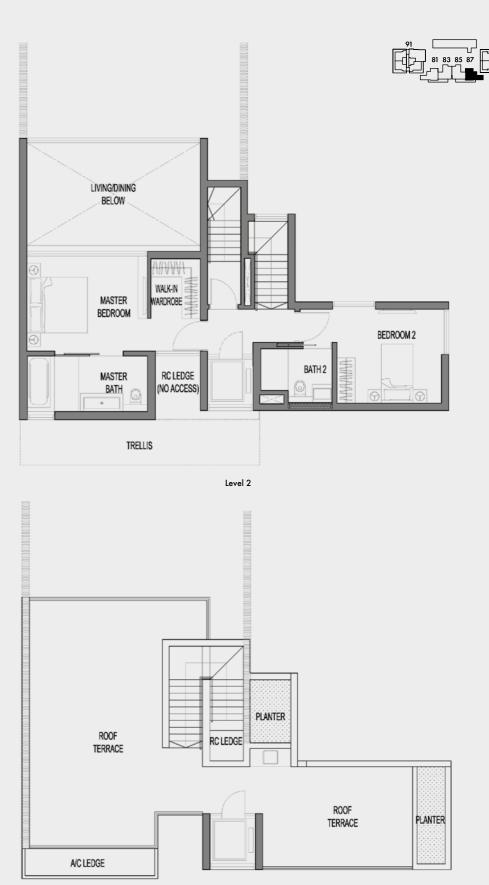


Basement 1

LIFT

LOBBY





Roof